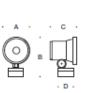
## **Tools Required:**

3mm hex key Flat head screw driver medium Phillips head screw driver medium







## Protection Class: IP65

Weight: 2.0 lbs.

## Notice to Installer for 77 607:

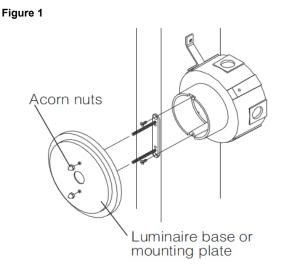
- 1. See page 2 for specific product safety warnings.
- 2. Mounts directly to 19 538 small opening wiring box (provided). **IMPORTANT: DO** NOT MAKE WALL CUTOUT FOR STANDARD WIRING BOX. OPENING MUST BE MADE FOR BEGA 19 538 WIRING BOX OR CUTOUT WILL BE VISIBLE.
- 3. In conformance with UL Standard 1598, a silicone based sealant must be used between luminaire and supporting wall.
- 4. See installation sheet 99068, supplied, for detailed instructions on 19 538 small wiring box installation.
- Requires a 24V DC class 2 electronic power supply to operate intended LED wattage.
- 6. LEDs are high-quality electronic components! Please avoid touching the light output opening of the LED directly during installation

## 77 607 - installation:

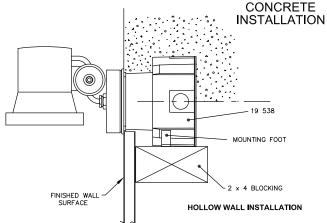
- 1. Remove luminaire mounting plate by loosening 3mm set screw on rear canopy of fixture.
- 2. Feed luminaire wires through back of luminaire mounting plate.
- 3. Make 24 VDC supply wiring and luminaire wiring connections in small opening wiring box:

NEGATIVE SUPPLY WIRE TO BLACK LUMINAIRE WIRE POSITIVE SUPPLY WIRE TO RED LUMINAIRE WIRE

- 4. Attach mounting strap to wiring box using (2) 3/8" screws.
- Attach mounting plate to mounting strap and wiring box by using (2) 8-32 x 1" mounting screws.
- 6. Place a small bead of silicone around the back side of the luminaire base that will come in contact with the finished surface.
- 7. Mount luminaire to mounting plate. Tighten 3mm set screw to secure.







<b>Relamping/Maintenance</b> Remove trim and lens by loosening screws. Clean luminaire and lens using only solvent-free cleansers.		Accessories Please refer to the appropriate accessory installation sheet for		Replacement Parts	Part No
Replace trim and lens. Tighten screws.		further instruction when applicable.		Lens Lens gasket	140850 831652
Lamp:	7.9W LED 24V DC Module	Small opening wiring box Floodlight shield Flatbeam lens	19 538 70 755 70 050	LED Driver LED Module (3000K) LED Module (4000K)	76014 LED-0733/830 LED-0733/840
		Remote 25W LED driver/box Remote 50W LED driver/box	19 580 19 591		

In the interest of product improvement, BEGA reserves the right to make technical changes without notice.

**Product Safety Warnings:** 

CAUTION - RISK OF FIRE. THIS PRODUCT MUST BE INSTALLED IN ACCORDANCE WITH THE APPLICABLE INSTALLATION CODE BY A PERSON FAMILIAR WITH THE CONSTRUCTION AND OPERATION OF THE PRODUCT AND THE HAZARDS INVOLVED. SUITABLE FOR WET LOCATIONS. MIN 90°C SUPPLY CONDUCTORS.

ATTENTION - RISQUE D'INCENDIE. CE PRODUIT DOIT ÊTRE INSTALLÉ SELON LE CODE D'INSTALLATION PERTINENT, PAR UNE PERSONNE QUI CONNAÎT BIEN LE PRODUIT ET SON FONCTIONNEMENT AINSI QUE LES RISQUES INHÉRENTS. CONVIENT AUX EMPLACEMENTS MOUILLÉS. LES FILS D'ALIMENTATION 90°C MIN.